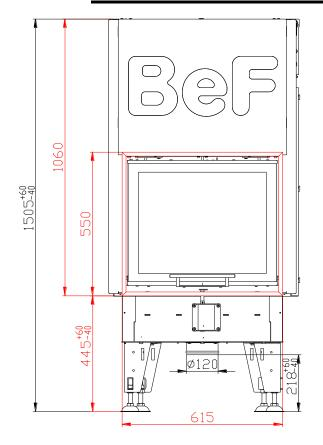
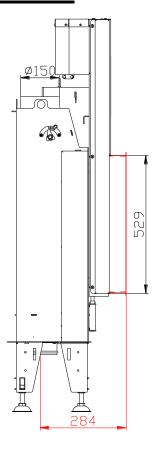
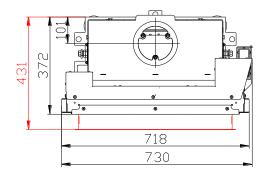
FIREPLACE INSERT BEF FLAT V6 IN ACCORDANCE WITH EN 13 229





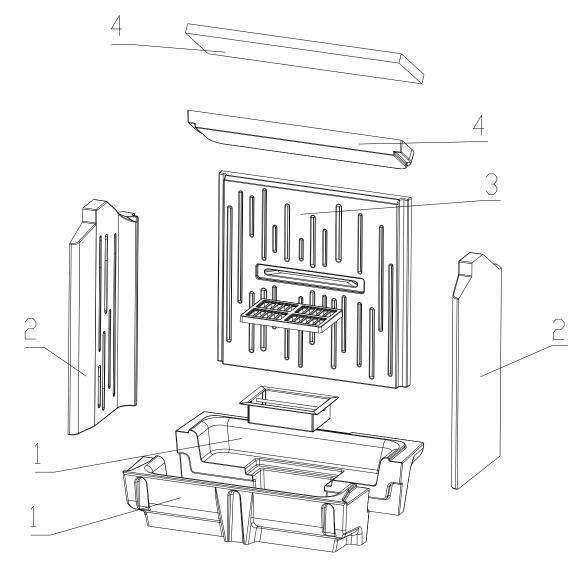


FIREPLACE INSERT BEF FLAT V6 IN ACCORDANCE WITH EN 13 229

Technical data:

Nominal heat output	kW	5
Efficiency	%	84
Volume flow of combustion products	g/s	4,3
Flue-gas temperature	°C	206
Min. feed pressure at nominal heat output	Pa	12
Fuel		wood (beech logs)
Fuel consumption per hour	kg/h	1,53
CO emission in burnt gas (in relation to 13	% O2) %	0,0946
Dust in flue-gas (in relation to 13% O2)	mg/Nm ³	17
Smoke flue diameter	mm	150
Weight	kg	159

Set of carcon firebox:



- 1. BOTTOM
- 2. SIDE PIECE
- 3. BACK
- 4. **DEFLECTOR**

For details see Installation and Service Instructions.